# 2011 Distinguished School

## 2012-13 School Quality Snapshot

### Sequoia Middle

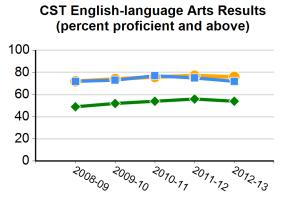
Conejo Valley Unified

2855 Borchard Rd., Newbury Park, CA 91320

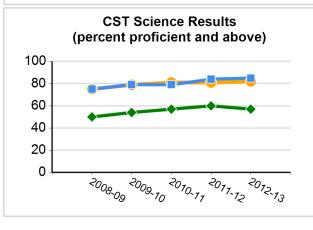
Grades Offered: 6-8 Enrollment: 1,103 Charter: No

Title I Funded: No

CDS Code: 56-73759-6067300



CST Mathematics Results (percent proficient and above)				
100 <sub>T</sub>				
80				
60				
40	<b>*</b>			
20				
0 <u> </u>				
	2008-09 2009-10 2010-11 2011-12 2012-13			



California's Academic Performance Index (AP				
2013 Growth API	880			
Growth from Prior to Current Year	-5			
Met Schoolwide Growth Target	Yes			
All Student Groups Met Target	No			
2012 Base API State Rank	9			
2012 Base API Similar Schools Rank	5			
API Subgroup Performance - 2013 API Growth				
Me	et Growth			

	Met Target	Growth
African American or Black		
American Indian or Alaska Native		
Asian		
Filipino		
Hispanic or Latino	No	-1
Native Hawaiian or Pacific Islander		
White	Yes	1
Two or More Races		
English Learners	Yes	5
Socioeconomically Disadvantaged	No	0
Students with Disabilities	No	-30
Green = Student group met targe	t	

Green = Student group met target

Red = Student group did not meet target

Blue = Student group is not numerically significant

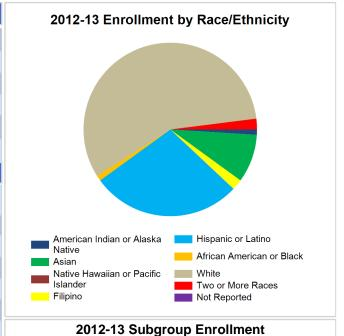
-- = Not enough students to report

#### **CHART LEGEND:**

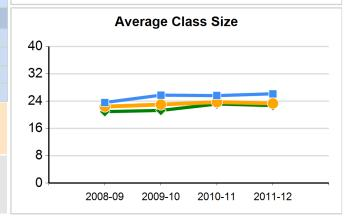


**CST**: CA Standards Test **CDS**: County-district-school

School and/or district information will not be displayed when data are not available or when data are representing fewer than 11 students.



## English Learners 20% Socioeconomically Disadvantaged 34% Students with Disabilities 10%



# 2011 Distinguished School

## 2012-13 School Quality Snapshot

### Sequoia Middle

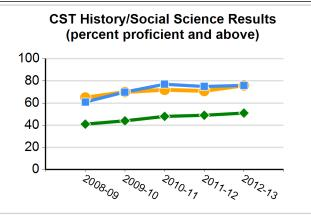
Conejo Valley Unified

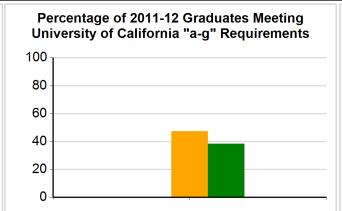
2855 Borchard Rd., Newbury Park, CA 91320

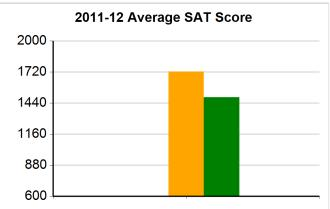
Grades Offered: 6-8 Enrollment: 1,103 Charter: No

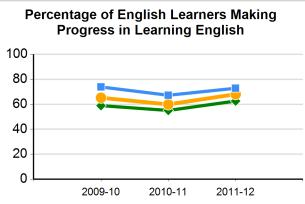
Title I Funded: No

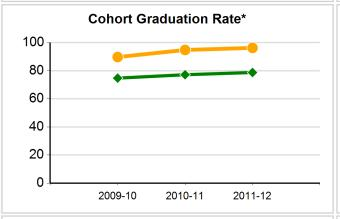
CDS Code: 56-73759-6067300

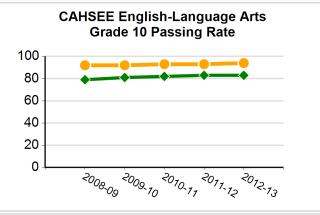


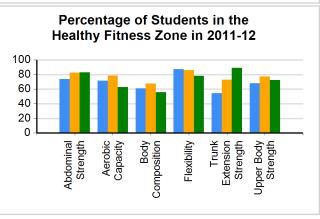














California Department of Education

Report (v2.a) Generated: September 20, 2013



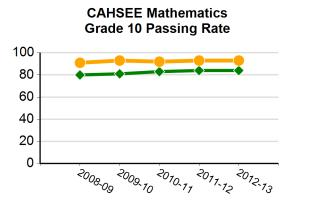




\* Only three years of data are available

**CAHSEE**: CA High School Exit Examination **CST**: CA Standards Test

School and/or district information will not be displayed when data are not available or when data are representing fewer than 11 students.



Tom Torlakson